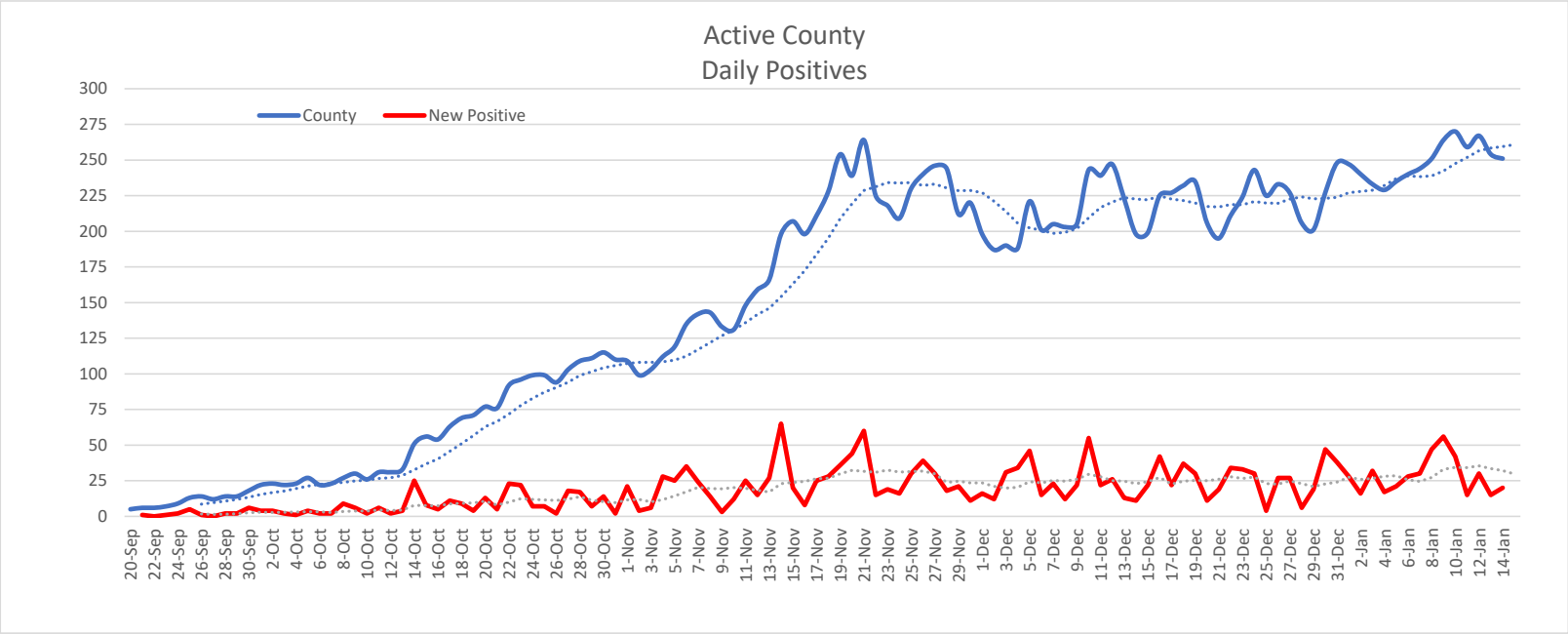
Active County
Daily Positives
County
New Positive
300
275
250
225
200
175
150
125
100
75
50
25
0
20-Sep
22-Sep
24-Sep
26-Sep
28-Sep
30-Sep
2-Oct
4-Oct
6-Oct
8-Oct
10-Oct
12-Oct
14-Oct
16-Oct
18-Oct
20-Oct
22-Oct
24-Oct
26-Oct
28-Oct
30-Oct
1-Nov
3-Nov
5-Nov
7-Nov
9-Nov
11-Nov
13-Nov
15-Nov
17-Nov
19-Nov
21-Nov
23-Nov
25-Nov
27-Nov
29-Nov
1-Dec
3-Dec
5-Dec
7-Dec
9-Dec
11-Dec
13-Dec
15-Dec
17-Dec
19-Dec
21-Dec
23-Dec
25-Dec
27-Dec
29-Dec
31-Dec
2-Jan
4-Jan
6-Jan
8-Jan
10-Jan
12-Jan
14-Jan

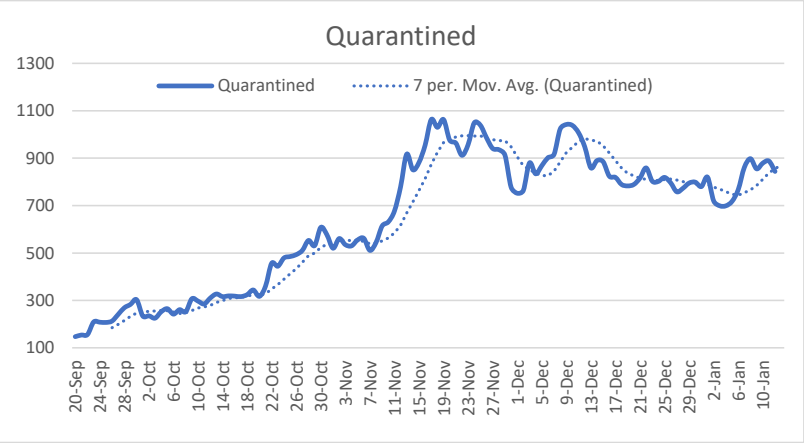
Quarantined
Quarantined
7 per. Mov. Avg. (Quarantined)
1300
1100
900
700
500
300
100
20-Sep
24-Sep
28-Sep
2-Oct
6-Oct
10-Oct
14-Oct
18-Oct
22-Oct
26-Oct
30-Oct
3-Nov
7-Nov
11-Nov
15-Nov
19-Nov
23-Nov
27-Nov
1-Dec
5-Dec
9-Dec
13-Dec
17-Dec
21-Dec
25-Dec
29-Dec
2-Jan
6-Jan
10-Jan

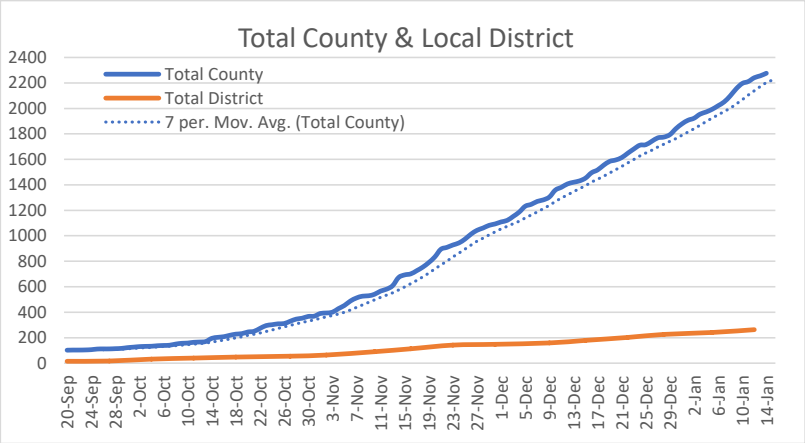
Total County & Local District
Total County
Total District
7 per. Mov. Avg. (Total County)
2400
2200
2000
1800
1600
1400
1200
1000
800
600
400
200
0
20-Sep
24-Sep
28-Sep
2-Oct
6-Oct
10-Oct
14-Oct
18-Oct
22-Oct
26-Oct
30-Oct
3-Nov
7-Nov
11-Nov
15-Nov
19-Nov
23-Nov
27-Nov
1-Dec
5-Dec
9-Dec
13-Dec
17-Dec
21-Dec
25-Dec
29-Dec
2-Jan
6-Jan
10-Jan
14-Jan